Physicochem. Probl. Miner. Process. 48(2), 2012, 485-494

Physicochemical Problems of Mineral Processing ISSN 1643-1049 (print) ISSN 2084-4735 (online)

www.minproc.pwr.wroc.pl/journal/

Received August 4, 2011; reviewed; accepted January 31, 2012

COLOUR REMOVAL FROM AQUEOUS SOLUTION OF TAR-CHROMIUM GREEN 3G DYE USING NATURAL DIATOMITE

Menderes KOYUNCU

Yuzuncu Yil University, Van Vocational Higher School, Department of Textile, Van, Turkey, Tel.: +90 432 2251414; fax: +90 432 2251415, menderes@yyu.edu.tr,

Abstract. Removal of Tar-Chromium Green 3G dye from aqueous solution at different dye concentrations, different temperatures and adsorbent doses has been studied. It was seen that the maximum of 88% adsorption has been achieved from the wastewater using 3.0 g material at 30°C temperature for shaking time of 60 min. The adsortion isotherms are described by means of the Langmuir and Freudlich isotherms at different temperatures of 25, 30 and 35°C, and the results were discussed. The equilibrium data satisfied both the Langmuir and Freudlich models. Moreover, thermodynamic parameters such as ΔH , ΔS and ΔG were also studied. It was found that the values of standard free energy (ΔG) and the values of standard enthalpy (ΔH) were negative and entropy (ΔS) was found to be positive. Thermodynamic studies showed that the reaction for uptake by diatomite is exohtermic in nature. The results of this study showed that diatomite could be employed as effective and low-cost materials for the removal of the dye from aqueous solution.

keywords: chromium dyes, adsorption, diatomite, Langmuir and Freundlich model, thermodynamics

1. Introduction

Dyes and pigments from several industrial branches can be emitted into water systems. The presence of dyes in water is highly visible and affects water transparency (Wang and Huiting, 2005). Coloured wastewater is a consequence of batch processes both in the dye manufacturing industries and in the dye-consuming industries. Two percent of dyes that are produced are discharged directly in aqueous effluent, and 10% are subsequently lost during the textile coloration process (Easton, 1995). An indication of the scale of the problem is given by the observation that the annual market for dyes is more than $7 \cdot 10^5$ Mg per year (Robinsonet al., 2001). The main reason for dye loss is the incomplete exhaustion of dyes on to the fibre. The amount of dye lost is dependent upon dyestuff type, the application route and the depth of shade required (Pearce et al., 2003). Untreated disposal of the coloured water into the receiving water body not only causes damage to aquatic life, but also to human beings by mutagenic and/or carcinogenic effect. It can cause severe damage to the

reproductive system, liver, brain and dysfunction of kidneys. and cause damage to the aesthetic nature of the environment (Baskaralingram et al., 2006). Therefore, the undesirable dye pollutions are required to be removed from wastewaters before being discharged to the environment.

During the past three decades, several physical, chemical and biological decolorization methods such as aerobic and anaerobic microbial degradation, coagulation and chemical oxidation, membrane separation process, electrochemical, dilution, filtration, flotation, softening and reverse osmosis have been proposed (Singh et al., 2003). However, all of these methods suffered with one or another limitation, and none of these were succesful in removing color from the wastewater completely (Dogan et al., 2009).

Amongst the numerous techniques of dye removal, the adsorption process is one of the effective techniques that have been widely used to remove certain classes of pollutants from wastewaters, especially those that are not easily biodegradable. A desired adsorbent should have sufficient adsorption capacity, high thermal and chemical stability, low cost and low environmental impact. The successful implementation of solid-liquid phase dye adsorption requires stable and effective adsorbents from wastewater (Chiou et al., 2004).

For this purpose, recently, some researchers have focused on the use of low cost sorbents. Some low cost materials used as sorbent for dye sorption from wastewaters were as follows, bentonite (Koyuncu, 2009; Tahir and Nassem, 2007), natural and modified diatomite (Yuan et al., 2010; Al-Ghouti et al., 2009; Er et al., 2009; Koyuncu and Kul, 2011), silica (Qiu et al., 2011; Blitz et al., 2007) fly ash (Eren and Acar, 2006), chitosan (Uzun, 2006), and others (Malkoç and Nuhoğlu, 2006; Parap et al., 2006; Marungrueng and Pavasant, 2007).

Diatomite may be thought as other inexpensive materials which can be used as sorbents. Diatomite (SiO₂. nH_2O) is a soft, light colour sedimentary rock formed from accumulation of siliceous crusts of diatoms, which are aquatic organism from algae, and have fosil characteristics. It has a unique combination of physical and chemical properties, which make it applicable as a substrate for adsorption of organic pollutants as filtration medium in a number of industrial uses. Its high permeability and high porosity make it a cheap alternative to activated carbon. The feasibility of using diatomite for removal of color from textile wastewaters was attempted by Erdem et al. (2005) and Hameed (2008).

The aim of the present study is to investigate the effect of initial dye concentration, temperature, and adsorbent dosage on the adsorption of Tar-Chromium Green 3G, the adsorption isotherm and thermodynamics were studied in detail.

2. Materials and methods

2.1. Materials

Diatomite (230 mesh in size) with surface area of 49.040 m^2/g from Çaldıran (Van/Turkey) was used as an adsorbent and the chemical composition of the adsorbent

was obtained with a XRD instrument. According to XRD it contained 76.50% SiO₂, 7.25% Al₂O₃, 3,85% Fe₂O₃, 0.50% TiO₃, 0.45% Na₂O, 0.85% K₂O and 0.43% loss on ignition

The dye was provided by Van Textile Fabrics (Van/Turkey). The molecular structure and formula of Tar-Chromium Green 3G was not provided for commerical reasons. It represents a basic dye.

2.2. Adsorption studies

The adsorption experiment was carried out at natural pH of solutions. Each of 50 cm³ 5mg/dm³ of dyes solutions was put in five 100 cm³ erlenmeyer flasks and diatomite adsorbent was added to each of other five erlenmeyers in different adsorbent doses (0.5-5g). Samples of 50 cm³ of each dyes solutions were shaken with a shaker (New Bounswick Scentific G.24). Working conditions were: 30°C, 195 rpm for 300 min. The 30°C, 195 rpm shaking rate was kept as contant and the time variable was 15, 30, 60, 180 and 300 min. The samples were filtrated and analyzed by a UV- vis spectrophotometer(Cintra 202 Duble Beam) set at a wavelength of 480 nm, providing maximum absorbance. The effect of temperature and time variable on adsorption at recorded experimental conditions were also studied. At the end of the each experiment, supernatants were analyzed by UV- vis spectrophotometer (Cintra 202 Duble Beam) set at a wave-length of 480 nm.

The amount of dye adsorbed by diatomite q_e (mg/g), was calculated by the following mass balance relationship

$$q_e = \frac{(C_o - C_e)V}{W},\tag{1}$$

where q_e is the amount of dye adsorbed (mg/g). C_o and C_e are the initial and equilibrium solution concentrations of dye respectively. V is the volume of the solution, and W is the weight of the adsorbent used.

3. Results and discussion

3.1.Effect of initial dye concentration

The adsorption of Tar-Chromium Green 3G dyes on natural diatomite as a function of concentration was studied at 30°C by varying concentrations from 5 to 75 mg/dm³, while keeping all other parameters constant. The adsorption result for the dye is shown in Fig. 1.The results show that the colour removal of Tar-Chromium Green 3G was decreased when the initial dye concentration was inceased. At low concentrations, adsorption sites took more the available dye more quickly. However, at higher concentrations, dye has to migrate to the adsorbent surface by intraparticle diffusion. The percentage of dye removal increased from 5 mg/dm³ to 45 mg/dm³ when the initial concentration of dye was from 5 to 75 mg/dm³ for 3g of adsorbent at equilibrium contact time of 60 min. It indicates that the initial concentration provided

a powerful driving force to overcome the mass transfer resistance between the aqueous and solid phases. Similar observation has been reported by Dogan et al. (2009), and a similar trend was reported for the Cr(VI) removal using Bael Fruit (Anandkumar and Mandal, 2009), a basic dyes, onto live activated sludge (Basıbuyuk and Foster, 2003).

Figure 2 shows that the removal efficiency was increasing sharply in 60 minutes time. The removal of dye is decreasing over next 60 minutes treatment time. The decrease can be explained by a reaching maximum specific holding capacity of diatomite for a system being in the state of adsorption equilibrium between solution and the surface area. Similar adsorption behaviour was reported in the kinetic experiments with trivalent chromium by Gürü et al. (2008) using Tar-Chromium Red-B (Koyuncu and Kul, 2011).

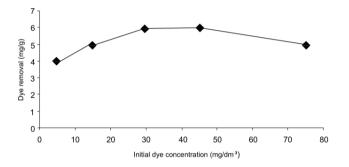


Fig.1. Effect of initial dye concentration on diatomite

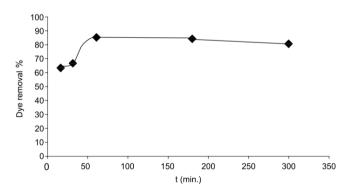


Fig. 2. Removal of Tar-Chromium Green 3G on diatomite for different times, 3 g diatomite, 30°C, 195 rpm

3.2. Effect of adsorbent mass

Figure 2 shows the removal of Tar-Chromium Green 3G by diatomite at different adsorbent doses (0.5-5g) for the 50 cm³ of 5 mg/dm³ of the dye solution. It is evident from the figure that as the mass of the adsorbent dose increases, the percentage of dye removal also increases. This is due to increase in the surface area with a high dosage

of the adsorbent (Gürü et al., 2008). However, it has no impact when more than about 3g diatomite is used. It can be a result of the removal efficiency of dye which decreased with decreasing surface area of adsorbent and increasing particle size and decreasing the external surface area of diatomite.

3.3. Effect of temperature

The rates of adsorption were investigated in the temperature range of 25, 30 and 35°C for the initial dye concentration of 5 mg/dm³ at the natural pH. The effect of temperature on the adsorption is shown in Fig. 3. It is observed that at higher temperatures adsorption is lower, and the process was physical adsorption. A decrease of adsorption may be explained by physical adsorption which decreases with increasing temperature, and the adsorption process is exothermic. A similar observation has been reported by other invertigators for Cr(VI) removal (Anandkumar and Mandal, 2009) and trivalent chromium (Gürü et al., 2008) in kinetic experiments with Maxilon Yellow and Maxilon Red (Dogan et al., 2009).

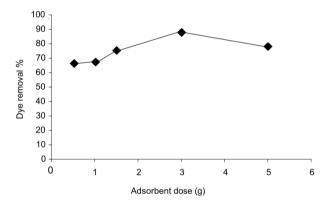


Fig. 3. Effect of adsorbent dosage on the removal of Tar-Chromium Green 3G by diatomite

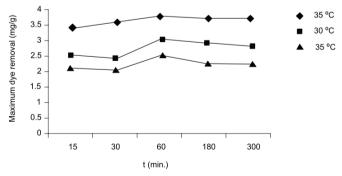


Fig. 4. Effect of temperature on the removal of Tar-Chromium Green 3G by diatomite (conditions: $C_o 5 \text{ mg/cm}^3$, natural pH, adsorbent 3.0 g, t = 15 - 300 min)

3.4. Isotherm study

The isotherm analysis of adsorption process were carried out using the Langmuir and Freundlich models at different temperatures.

The Langmuir and Freundlich isotherm parameters were determined for their linear forms. In the case of the Freundlich isoterm:

$$q_e = kC_e^{\frac{1}{n}}$$
 Freundlich isotherm, (2)

$$\ln q_e = \ln k + \frac{1}{n} \ln C_e \quad \text{Freundlich isotherm (linear form)}, \tag{3}$$

where q_e is the amount of dye adsorbed at equilibrium time (mg/g), C_e is the equilibrium concentration of the dye in solution (mg/dm³), k and n are isotherm constants which indicate the capacity and intensity of the adsorption, respectively.

Figure 4 presents the plots of $\ln q_e$ against $\ln C_e$ for the adsorption of dye onto diatomite in the range from 25, 30 to 35°C at natural pH, respectively. Figure 4 shows that the plots for diatomite provide the Freundlich isotherm correlation coefficients 0.980, 0.976 and, 0.973 respectively. On the other hand, the values of *n* between 2 and 10 show good adsorption (Gürü et al., 2008; Erdem et al., 2005). The values of *k* and *n* were calculated from the incercept and slope of the plot of $\ln q_e$ versus $\ln C_e$, respectively. Therefore, the adsorption of Tar-Chromium Green 3G onto diatomite fits well with the Freundlich models. These constants are given in Table 1. The Freundlich equation frequently gives an adequate description of adsorption data over a restricted range of concentration. The Freundlich equation is suitable for a highly heterogonous surface and adsorption isotherm lacking a plateau, indicating a multi-layer adsorption.

The Langmuir model is as follows:

$$q_e = \frac{Q_o b C_e}{1 + b C_e} \qquad \text{Langmuir isotherm,} \tag{4}$$

$$\frac{C_e}{q_e} = \frac{1}{Q_o b} + \frac{C_e}{Q_o} \qquad \text{Langmuir isotherm (linear form),} \tag{5}$$

where Q_o and b are Langmuir constants, which indicate the adsorption capacity (mg/g) and energy of adsorption, respectively.

Figure 5 shows the plots obtained for diatomite with the Langmuir isotherm correlation coefficients at 25, 30 and 35°C, 0.998, 0.961 and, 0.935 respectively. The values of Q_o and b are found from the slope and intercept of the plot of $C_{e'}/q_e$ versus C_e , respectively. The constants Q_o , b determined at different temperatures are given in Table 1.

	Langmuir co	Freundlich constants				
Temparature	q_m (mg/g)	<i>b</i> (l/g)	R^2	$K_f(mg/g)$	n	R^2
$25^{\circ}C$	26.04	0,08	0.998	1.73	5.88	0.980
$30^{0}C$	16.66	0,40	0.932	1.40	3.84	0.976
35 ⁰ C	10.10	0,55	0.917	0.78	3.70	0.973
lnqe	$\begin{array}{c} 3.5 \\ 3 \\ -2.5 \\ 2 \\ -1.5 \\ 1 \\ 0.5 \\ 0 \\ 2.2 \\ \end{array}$	2.4 2.8 InCe	3.2 3.4	3	5 °C) °C 5 °C	

Table 1. Isotherm parameters of textile dye adsorption onto natural diatomite

Fig. 5. Freundlich isotherms of the dyes adsorption onto diatomite at different temperatures

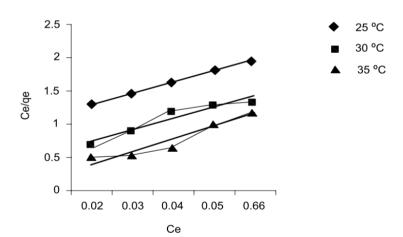


Fig. 6. Langmuir isotherms of the dyes adsorption onto diatomite at different temperatures

3.5. Thermodynamic study

Various thermodynamic parameters such as ΔG , ΔH and ΔS of dyes adsorption on diatomite were determined by using the following equations (Gürü et al., 2008; Ertaş et al., 2010; Nassem and Tahir, 2001):

$$\Delta G = -RT \ln K_c, \qquad (6)$$

$$\ln K_c = \frac{-\Delta H}{RT} + \frac{\Delta S}{R},\tag{7}$$

$$\Delta S = \frac{\Delta H - \Delta G}{T},\tag{8}$$

$$K_c = \frac{C}{Ce},\tag{9}$$

where *R* is the gas constant, K_c is the equilibrium constant, *T* is the absolute temperature (in Kelvin). *C* and C_e are the equilibrium constants (concentrations) of dye on adsorbent and in solution, respectively.

The values of ΔH and ΔS were calculated from the slopes and intercepts of the plot of ln K_c versus 1/T which are linear. Their plots are shown in Fig. 6 and the thermodynamic parameters are given in Table 2. It is clear from the table that the negative values of ΔG confirm that the dyes adsorption onto diatomite is a spontaneneous process. The negative values of ΔH shows an exothermic process. On the other hand, the positive values of ΔS indicate the randomness at the solid/liquid interface during the adsorption of dye onto diatomite. Similar thermodynamic results have been recorded for adsorption of trivalent chromium onto natural diatomite (Gürü et al., 2008; Ertaş et al., 2010).

 Table 2. The thermodynamic parameters for the adsorption of Tar-Chromium Green 3G onto diatomite at different temperatures

Tempareture (K)	K_c	ΔG (kJ/mol)	$\Delta H(\text{ kJ/mol})$	ΔS (J/molK)
298	1.772	-1.417	-1.314	0.345
303	2.444	-2.251	-2.308	0.188
308	2.690	-2.532	-2.446	0.282

4. Conclusion

Diatomite, a low cost adsorbent is locally available in Turkey. Diatomite is approximately 500-fold cheaper than commerical activated carbon, CAC. Crystal structure of diatomite contains some ion- exchangeable cations such as Mg^{+2} , Ca^{+2} and Na^+ . These cations can be exchanged with organic and inorganic cations. The surface charge of diatomaceous earth may arise from chemical reactions. It has a unique combination of physical and chemical properties (high permeability). The high porosity makes it a cheap alternative to activated carbon (Erdem et al., 2005). Therefore, it is suitable material for removal of dyes,

The adsorption isotherms of Tar-Chromium Green 3G on diatomite can be described well by the Langmuir and Freundlich isotherm models. A comparison of the Langmuir and Freundlich models on the overall adsorption showed that the Tar-Chromium Green 3G and and diatomite was better described by the Freundlich model rather than by Langmuir model. The maximum dye removal was 88% under all experimental conditions studied.

The thermodynamic parameters calculated from the temperature dependent adsorption isotherms indicate that the adsorption process is spontaneous and exothermic.

References

- ANANDKUMAR, J., MANDAL, B., 2009, *Removal of Cr (VI) from aqueous solution using bael fruit* (Aegle marmelos correa) shell as an adsorbent, J. Hazard. Mater. 168, 633–640.
- BASİBUYUK, M., FOSTER, C. F., 2003, An examination of the adsorption characteristics of a basic dye (Maxilon Red BL N) on to live activated sludge system, Process Biochem. 38, 1311–1316.
- BASKARALİNGAMA, P., PULİKESİA, M., ELANGOB, D., RAMAMURTHİA, V., SİVANESAN, S., 2006, Adsorption of acid dye onto organobentonite, J. Hazard. Mater. 128, 138–144.
- BLITZ, I.P., BLITZ, J.P., GUN'KO, V.M., SHEERAN, D.J., 2007, Functionalized silicas: Structural characteristics and adsorption of Cu (II) and Pb (II), Colloids and Surfaces A: Physicochem. Eng. Aspects. 307, 83–92.
- CHIOU, M.S. HO, P.Y. AND LI, H.Y., 2004, Adsorption of anionic dyes in acid solutions using chemically cross- linked chitosan beads, Dyes and Pigments 60, 69–84.
- DOĞAN, M. KARAOĞLU, M.H.. ALKAN, M., 2009, Adsorption kinetics of maxilon yellow 4GL and maxilon red GRL dyes on kaolinite, J. Hazard. Mater. 165, 1142–1151.
- EASTON, J.R. 1995, *The dye maker's view*, in: Colour in Dyehouse Effluent, COOPER, P. (Ed.), Bradford, Society of Dyers and Colourists, UK, 9–21.
- ER, L., XİANGYİNG, Z., YUEHUA, F., 2009, Removal of chromium ion (III) from aqueous solution by manganese oxide and microemusion modified diatomite, Desalination, 238, 158–165.
- ERDEM, E., ÇÖLGEÇEN, T., DONAT, R., 2005, The removal of textile dyes by diatomite earth, J. Colloid Interface Sci. 282, 314–319.
- EREN, Z., ACAR, F.N., 2006, Adsorption of reactive black 5 from an aqueous solution: equilibrium and kinetic studies, Desalination 194, 1–10.
- ERTAŞ, M., ACEMİOĞLU, B., ALMA, M.H., USTA, M., 2010, Removal of methylene blue from aqueous solution using cotton stalk, cotton waste and cotton dust, J. Hazard. Mater. 183, 421–427.
- AI-GHOUTÍ, M.A., KHRAÍSHEH, M.A., AHMAD, M.N., ALLEN, S. 2009, Adsorption behaviour of methylene blue onto jordanian diatomite: A kinetic study, J. Hazard. Mater. 165, 589–598.
- GÜRÜ, M. VENEDİK, D. AND MURATHAN, A. Removal of trivalent chromium from water using low-cost natural diatomite, jhazmat. 160 (2008), pp. 318-323.
- HAMEED, B.H., 2008, Equilibrium and kinetic studies of methyl violet sorption by agricultural waste, J. Hazard. Mater.154, 204–212.
- UZUN, İ., 2006, Kinetics of the adsorption of reactive dyes by chitosan, Dyes and Pigments 70, 76–83.
- KOYUNCU, M, .KUL, A.R., 2011, Removal of Tar- chrome red-B dye by adsorption onto natural diatomite, Journal of Chemical and Pharmaceutical Research 3, 297–303.
- KOYUNCU, M., 2009, Adsorption properties of basic dyes (maxilon red GRL and maxilon yellow GRL) onto bentonite, Asian J. Chem. 21, 5458–5464.
- MALKOÇ, E, NUHOĞLU, Y., 2006, Fixed bed studies fort he sorption of chromium (VI) onto tea factory waste, Chem. Eng.Sci. 61, 4363–4372.
- MARUNGRUENG, K., PAVASANT, P., 2007, *High performance biosorbent (Caulerpa lentillifera) for basic dye removal*, Biores.Tech. 98, 1567–1572.
- MURATHAN, A. BENLİ, S., 2005, Removal of Cu^{2+} , Pb^{2+} an Zn^{2+} ions from aqueous solutions on diatomite via adsorption in fixed beds. Fresen. Environ. Bull. 14, 468–472.
- NASSEM, R., TAHİR, S.S. 2001, Removal of Pb (II) from aqueous/acid solutions by using bentonite, Water Res. 35, 3982–3986.

- PARAB, H., JOSHI, S.; SHENOY, N., LALI, A.; SARMA, U.S.; SUDERSANAN, M.; 2006, Detemination of kinetic and equilibrium parameters of the batch adsorption of Co (II) Cr(III) and Ni(II) onto coir pith, Process Biochem. 41, 609–615.
- PEARCE, C.I., LLOYD, J.R., GUTHRIE, J.T., 2003, *The removal of colour from textile waste water using whole bacterial cells. A review*, Dyes and Pigments 58, 179–196.
- QİU, J., WANG, Z., Lİ, H., XU, L., PENG, J., ZHAİ, M., YANG, C., Lİ, J., WEİ, G., 2009, Adsorption of Cr(VI) using silica- based adsorbent prepared by radiation-induced grafting, J. Hazard. Mater. 166, 270–276.
- ROBÍNSON, T., MULLAN, G., MARCHANT, R., NÍGAM, P., 2001, Remediation of dyes in textile effluenta critical on current treatment technologies with a proposed alternative, Bioresour. Technol., 77, 247–254.
- SİNGH, K.P., MOHAN, D., SİNHA, S., TONDON, G.S., GOSH, D., 2003, Color removal from wastewater using low-cost activated carbon derived from agricultural waste material, Ind. Eng. Chem. Res. 42, 1965–1976.
- TAHİR, S.S., NASSEM, R., 2007, Removal of Cr (III) from tannery wastewater by adsorption onto bentonite clay, Sep. Purif. Technol. 53, 312–321.
- WANG, S., HUİTİNG, L., 2005, Dye adsorption on unburned carbon: Kinetics and equilibrium, J. Hazard. Mater. 26, 71–77.
- YUAN, P., LİU, D., FAN, M., YANG, D., ZHU, R., GE, F., ZHU, J., HE, H., 2010, Removal of hexavalent chromium [Cr(VI)] from aqueous solutions by the diatomite supported/unsupported magnetite nano particles, J. Hazard. Mater. 173, 614–621.